## MEASURE B AND MEASURE BB

# Annual Program Compliance Report

### **Reporting Period - Fiscal Year 2023-24**

# AGENCY CONTACT INFORMATION

Agency Name:	City of Dublin		
Date:	1/22/2024		
Primary Point of C	ontact		
Name:	Pratyush Bhatia		
Title:	ransportation and Operations Manager		
Phone:	25-833-6630		
Email:	pratyush.bhatia@dublin.ca.gov		

### Agency's Certification of True and Accurate Reporting by Submission

By submitting this Compliance Report to the Alameda County Transportation Commission, the submitting agency certifies the compliance information reported is true and complete to the best of their knowledge, and the dollar figures in the agency's Audited Financial Statement <u>matches</u> <u>exactly</u> to the revenues and expenditures reported herein.

Additionally, for the 2000 Measure B and 2014 Measure BB Direct Local Distribution (DLD) funds, pursuant to the California Public Utilities Code 180001 (e), funds generated by the transportation sales tax are to be used to supplement and not replace existing local revenues used for transportation purposes. By submit this report, the agency confirms that DLD funds are supplementing and not replacing existing local revenues used for transportation purposes.

### Program Compliance Report Structure

This Reporting Form is broken into the following sections for the Measure B and BB Direct Local Distribution Programs applicable to the recipient agency.

- \* Cover Agency Contact
- \* General Compliance Reporting for all programs
- \* Table 1 Summary of Revenue, Expenditures, and Changes in Fund Balance
- \* Table 2 Detailed Summary of Expenditures and Accomplishments

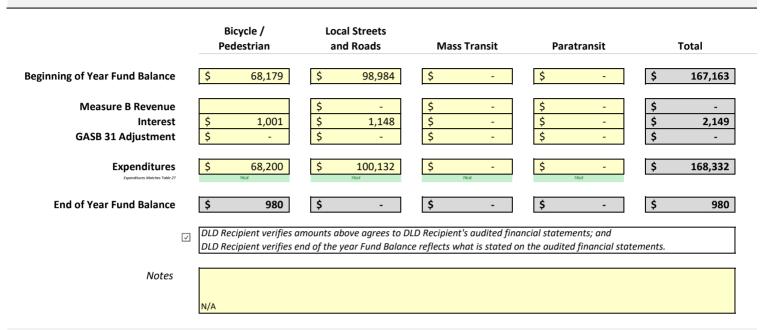
#### MEASURE B AND MEASURE BB

**Annual Program Compliance Report** 

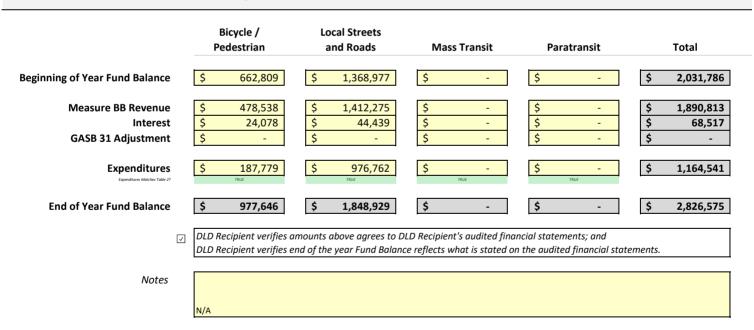
#### TABLE 1: SUMMARY OF REVENUE, EXPENDITURES, AND CHANGES IN FUND BALANCE

DIRECTIONS: Complete the sections below based on the Measure B and BB Audited Financial Statements, for the applicable DLD programs for your agency. Values must match financial statements and total reported expenditures on Table 2.

#### A. 2000 MEASURE B Direct Local Distribution Programs



#### **B. 2014 MEASURE BB Direct Local Distribution Programs**




#### C. TIMELY USE OF FUNDS MONITORING

Policy: RECIPIENT may not hold an end of fiscal year fund balance of greater than four-times their annual DLD revenue received for that same fiscal year, by respective Measure B and Measure BB Program. The Cities of Albany, Emeryville, and Piedmont are excluded from this requirement.

Measure B RECIPIENT must expend all Measure B DLD funds and all interest earned thereon by June 30, 2026.

This autopopulated section provides a tool to monitor a RECIPIENT's compliance to this policy.



**Exemption Requests:** RECIPIENT must demonstrate that extraordinary circumstances have occurred, and provide a timely expenditure plan that would justify the exemption.

For Exemption consideration, answer the follow:

1) Explain and justify why there is a excess balance beyond the maximum allowed.

	2) Describe an Expenditure Plan, activities, and estimated timeframe to draw down balances.				
N/.	N/A				

Reporting Period - Fiscal Year 2023-24

### **GENERAL COMPLIANCE REPORTING**

1a. Indicate the adoption year of the most current Bicycle/Pedestrian Master Plans, as applicable.

Bicycle Master Plan Pedestrian Master Plan Bike/Ped Master Plan

Adoption Year				
	2023			

**1b.** If the plans are over five-years past the last adoption year, specify the status of the current update. Indicate N/A, if not applicable.

N/A

1c. Describe which how your bike/pedestrian master plan is being implemented in the reporting fiscal year i.e. which projects being implemented and transportation benefits/needs addressed.

In FY22/23 Citywide Bicycle and Pedestrian Plan was updated. Few of the identified top priority projects from the Plan are either in design or construction phase. Some of the projects include: construction of Bicycle and Pedestrian overcrossing on Dublin Blvd at Scarlett Dr, completing design of Safe Routes to School improvements such as curb extensions, Rectangular Rapid Flashing Beacons and curb ramp updates at the intersections of Amador Valley Blvd and Burton St, Central Pkwy and Aspen St and Grafton St and Antone St. The City of Dublin also supported Bike month activities including energizer stations and bike and pedestrian programs such as bike to school day, walk and roll, and Bike Eastbay Bronze sponsorship Event.

### 2. Describe how your reported DLD expenditures specifically addressed safety.

The newly adopted Bike and Ped Plan has identified multiple projects, programs, and policies that will improve bicycle and pedestrian safety throughout the City of Dublin. The type of improvements identified range from Class I/IV bike lanes to pedestrian crosswalks and intersection enhancements. The proposed recommendations incorporated complete streets approach/studies along with protected intersection elements. The Bike and ped overcrossing on Dublin Blvd at Scarlett Drive, will significantly increase safety and improve connection to Dublin/Pleasanton Bart from the regionally significant Iron Horse Trail. Bike and Ped programs spread safety awareness and encourage school kids to walk and bike to their destinations. Safe routes to school improvements at three intersections adjacent to schools will enhance pedestrian safety for school age kids.

#### 2a. How much of the end of year fund balance is encumbered into active contracts/projects?

Encumbered value should be less than or equal to the end of year balance.

		\$ Encumbered		
MB Balance	\$ 980	\$	980	
MBB Balance	\$ 977,646	\$	977,646	
Total	\$ 978,626	\$	978,626	

#### 2b. Why is there a fund balance? Indicate N/A, if not applicable.

The City of Dublin is using the Measure B and BB funding with a CIP program. Any such programs tend to have balances in funds as an agency works towards expending the money on a planned project. This is exactly the case with the City of Dublin balances. The City will be able to meet the Timely Use of Funds Policy for these funds.

# **Bicycle and Pedestrian Direct Local Distribution Program**

**Reporting Period - Fiscal Year 2023-24** 

### **GENERAL COMPLIANCE REPORTING**

### 2c. Specify any large planned uses of fund balances within this program and their status i.e. planned or underway.

Project Title	Brief Project Description	DLD Amount	Project Status
Citywide Bike and Pedestrian Improvements	Install RRFB's, curb extensions, Curb ramp upgrades and dual directional curb ramps at three intersections adjacent to schools. Design complete, construction underway.	\$ 500,000	Underway
Citywide Bike and Pedestrian Improvements	Design and install midblock crosswalk,RRFB's, curb extensions, Curb ramp upgrades and dual directional curb ramps on Regional Street between Amador Valley Blvd and Dublin Blvd in the Dublin Downtown Priority Development Area.	\$ 150,000	Underway
Citywide Bike and Pedestrian Improvements	Design protected intersection improvements at the intersection of San Ramon Rd and Amador Valley Blvd	\$ 628,626	Planned

### 3. Confirm all expenditures were governing body approved (Yes/No).

### 4. Confirm the completion of the publicity requirements in the table below (Yes/No).

# Copy of article,

website, signage

If applicable, briefly explain why the publicity requirement wasn't completed.

Yes

	Measure B	Measure BB	attached?	re
Article	Yes	Yes	Yes	
Website	Yes	Yes	Yes	
Signage	Yes	Yes	Yes	

### 5. Describe how the current DLD investments promoted safety and/or local vision zero efforts.

Safe routes to school improvements including curb extensions, RRFB's, and directional curb ramps improve visibility and safety of children crossing at the crosswalks to access school.

Bike and Ped overcrossing is almost complete will provide a safe way to bicyclists and pedestrians from the Iron Horse trail and nearby residential and commercial areas to cross Dublin Blvd (a major arterial with vehicles traveling at higher speeds).

Bike and ped programs enhance safety awareness in the users.

#### Bicycle and Pedestrian Direct Local Distribution Program

Reporting Period - Fiscal Year 2023-24

Provide a detailed summary of Measure B and BB Expenditures for the reporting fiscal year. Performance reporting/quantity complete and other fund expenditures should be consistent with reporting data sent to other agencies (regional/state/federal reporting).

TABLE 2: DETAILED SUMMARY OF EXPENDITURES AND ACCOMPLISHMENTS

- Expenditure total must correspond to your Audited Financial Statements, and Table 1 values. Units for Primarily Capital or Project Project Quantity Additional description on units or Quantity Administrative Phase Туре Completed in expanded detail on expenditures, Equity Priority High Injury Network Measure B Measure BB (Drop-down (Drop-down Menu) (Drop-down Menu) Expenditure? Project Name **Project Description/Benefits** FY 23-24 performance, accomplishments **Community Proximity** Proximity DLD Expenditures DLD Expenditures Menu) 1 PS&E Sidewalks and Ramps Capital Citywide Bicycle and Pedestrian Improvements This project scope includes safe 3 Intersections The project scope includes 3. None (Not near EPC) 2. Proximate (w/in .5-mile) \$ 75,128 routes to school intersection and installation of Rectagular Ranid crosswalk improvements at the Flashing beacons at four locations, intersections of AVB and Burton. curb extensions, ramp upgrades. Central and Aspen and Grafton and dual directional curb ramps and Antone Way. crosswalk sigining and striping improvements 2 Construction Iron Horse Trail Bicycle and Pedestrian Overcrossing Improves safety, street surface and 1200 Linear Feet This project provides for the \$ 68,200 \$ 100,000 Bridges and Tunnels Capital 3. None (Not near EPC) 1. Direct (in HIN) on Dublin Boulevard at Scarlett Drive close gaps in infrastructure along Iron planning, design, and construction of Horse Regional trail by constructing the Iron Horse Trail bridge for an class I- bicycle and pedestrian bicycles and pedestrians over Dublin overcrossing across an arterial -Boulevard. The bridge will provide Dublin Blvd. safer and easier trail access, including access to and from the Dublin-Pleasanton BART station. 3 Planning/Scoping Signals Capital Traffic Signal Re-Lamping This project's scope includes 1 Signals 3. None (Not near EPC) 2. Proximate (w/in .5-mile) \$ \$ 841 relamping pedestrian signal heads and vehicular traffic signal heads at 78 traffic signals within the City as the existing infra is failing due to aging. 4 Operations Education and Capital Bike and Ped programs implementation Provide on-going support to bike and 1 Other Bike month acitivities included 3. None (Not near EPC) 2. Proximate (w/in .5-mile) \$ \$ 11,810 -Promotion ped programs like Bike to School Day, sponsoring energizer stations, T-Walk and Roll, Bike East Bay Bronze shirts, snacks and gifts at stations, Sponsorship Event sponsoring Bike East Bay activities 100% TOTAL 187,779 \$ 68,200 \$ 255.979 Match to Table 1? a. Total Capital TRUE TRUE b. Total Administrative

Is the total percentage of Capital vs Program Administration (outreach, staffing, administrative support) Costs GREATER THAN 50%? If not, explain how capital investments will increase in the future.

**Reporting Period - Fiscal Year 2023-24** 

### **GENERAL COMPLIANCE REPORTING**

79

- 1a. What is agency's 2023 Pavement Condition Index (PCI)? PCI = Use same PCI reported to MTC for their Pavement Condition Rpt. https://mtc.ca.gov/operations/programs-projects/streets-roads-arterials/pavement-condition-index
- 1b. What is the basis for your PCI number if not from MTC Report https://mtc.ca.gov/operations/programs-projects/streets-roads-arterials/pavement-conditionindex?

N/A

1c. If your PCI fell below a score of 60 (fair condition), specify what corrective actions are being implemented to increase the PCI? Additionally, if your agency's PCI has been consistently under 60 in the past three years, explain why. Indicate N/A, if not applicable.

N/A			

2a. How much of the program fund balance is encumbered into active contracts/projects?

Encumbered value should be less than or equal to the available balance.

		\$ E	Incumbered
MB Balance	\$ -	\$	-
MBB Balance	\$ 1,848,929	\$	1,848,929
Total	\$ 1,848,929	\$	1,848,929

### 2b. Why is there a fund balance? Indicate N/A, if not applicable.

The City of Dublin is using the Measure B and BB funding with a CIP program. Any such programs tend to have balances in funds as an agency works towards expending the money on a planned project. This is exactly the case with the City of Dublin balances. The City will be able to meet the Timely Use of Funds Policy for these funds.

#### 2c. Specify any large planned uses of fund balances within this program and their status i.e. planned or underway.

Project Title	Brief Project Description	DLD Amount	Project Status
Annual Street Resurfacing	Various streets citywide	\$ 1,588,929	Planned
Traffic Signal Relamping	This project provides for the replacement of the traffic signal and pedestrian signal LED lamps at approximately 78 signalized intersections. The City currently has 98 traffic signals, many of which were installed in 2008, and the LED lamps are reaching the end of their useful life, which is typically eight to ten years.	\$ 260,000	Planned

Local Streets and Roads (LSR) Direct Local Distribution Program

**Reporting Period - Fiscal Year 2023-24** 

GENERAL COMPLIANCE REPORTING				
3. Confirm all expenditures were governing body approved (Yes/No). Yes				

4. Confirm the completion of the publicity requirements in the table below (Yes/No).

### Copy of article,

website, signage

If applicable, briefly explain why the publicity
requirement wasn't completed.

	Measure B	Measure BB	attached?	requirement wasn't completed.
Article	Yes	Yes	Yes	
Website	Yes	Yes	Yes	
Signage	Yes	Yes	Yes	

#### Local Streets and Roads Direct Local Distribution Program Reporting Period - Fiscal Year 2023-24 TABLE 2: DETAILED SUMMARY OF EXPENDITURES AND ACCOMPLISHMENTS

#### Provide a detailed summary of Measure B and BB Expenditures for the reporting fiscal year. Performance reporting/quantity complete and other fund expenditures should be consistent with reporting data sent to other agencies (regional/state/federal reporting). - Expenditure total must correspond to your Audited Financial Statements and Table 1 values

No.	Project Phase (Drop-down Menu)	Project Type (Drop-down Menu)	Primarily Capital or Administrative Expenditure?	Project Name	Project Description/Benefits	Quantity Completed in FY 23-24	Units for Quantity (Drop-down Menu)	Additional description on units or expanded detail on expenditures, performance, accomplishments	Equity Priority Community Proximity	High Injury Network Proximity	Measure DLD Exp		Measu DLD Ex	re BB penditures
1	Construction	Street Resurfacing/Maintenan ce			The project provided for the pavement rehabilitation of Dublin Boulevard between Scarlett Drive and Hacienda Drive. Rehabilitation included the removal and replacement of existing failed pavement, resurfacing with new asphalt concrete, and installation of new pavement striping. The project also included the installation of new curb ramps or upgrade of existing curb ramps to comply with Americans with Disabilities Act standards, adjusting the finish grade of the roadway at the intersection of Dublin Boulevard and Hacienda Drive to improve rideability, decorative crosswalks, buffered bike lanes, modifications to traffic signal detection systems, and adjustment of utilities to finish grade	1		12 curbramp upgrades, 2-miles buffered bike lanes, detection upgrades, Accessible pedestrian push button installations, crosswalk striping improvements at 5 intersections, approx. 1250 sf of sidewalk improvements, crack sealing, digouxt, 19,0005 pavement rehabilitation and base repair.	3. None (Not near EPC)	1. Direct (in HIN)	Ş	21,909	\$	625,000
2	Construction	Signals	Capital	Citywide Signal Communication Upgrade	Enhance traffic signal operations	1		Enhance safety and signal operations, Network upgrades to maintain and enhance remote monitoring and traffic signal communications at Cty's 98 signals. Designed installation of fiberoptic network along Dublin Blvd between San Ramon Rd and Tassajara Rd for implementation of adaptive system.	3. None (Not near EPC)	1. Direct (in HIN)	\$	-	S	151,762
3	Construction	Bridges and Tunnels	Capital		Improves safety, street surface and close gaps in infrastructure along Iron Horse Regional trail by constructing an class I- bicycle and pedestrian overcrossing across an arterial - Dublin Blvd.	1200		This project provides for the planning, design, and construction of the Iron Horse Trail bridge for bicycles and pedestrians over Dublin Boulevard. The bridge will provide safer and easier trail access, including access to and from the Dublin-Pleasanton BART station.	3. None (Not near EPC)	1. Direct (in HIN)	\$	78,223	\$	200,000
		a. Total Capital b. Total Administrative	100% \$ 1,076,895 \$ -		1I		1	TOTAL Match to Table 1?		1	\$ T	100,132 RUE	\$	976,762 TRUE

Is the total percentage of Capital vs Program Administration (outreach, staffing, administrative support) Costs GREATER THAN 50%? If not, explain how capital investments will increase in the future.

A minimum of 15% of Measure BB LSR funds are required to be expended on bike/pedestrian Improvements. In this fiscal year, how much of Measure BB LSR funds were expended on bike/pedestrian improvements?

much of Measure BB LSR funds were expended on bike/pedestrian improvements? \$ 825,000
Percent of Measure BB LSR funds expenditures on bike/pedestrian improvements:
Meets minimum 15% threshold?
TRUE

If your agency did not meet the 15% minimum expenditure requirement this fiscal year, explain why.